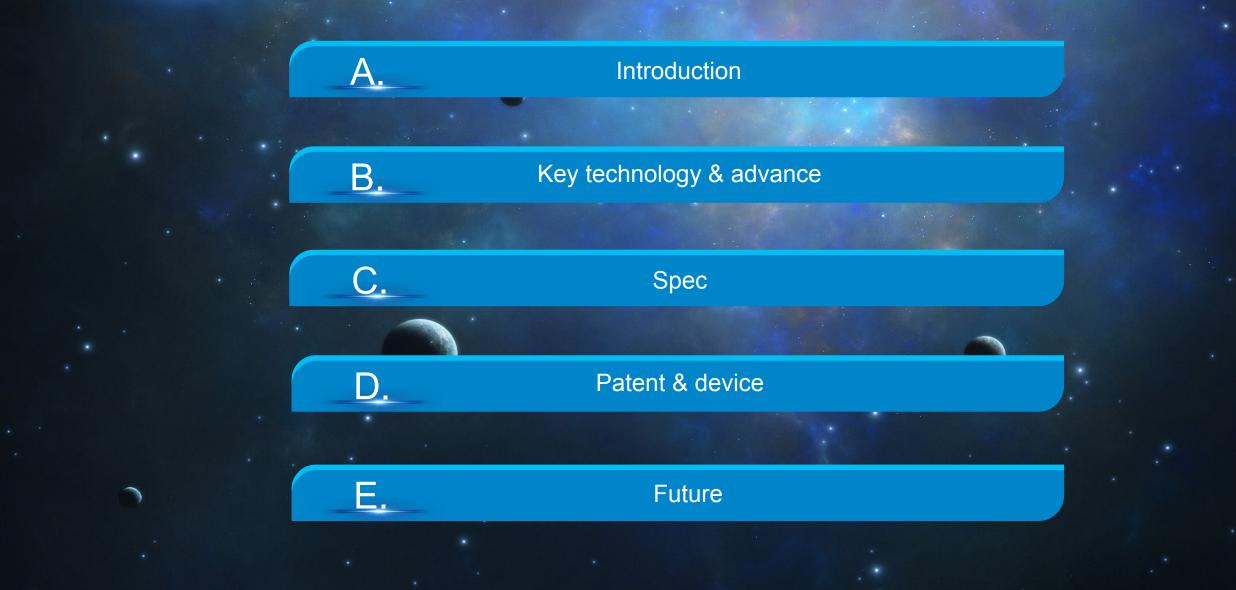
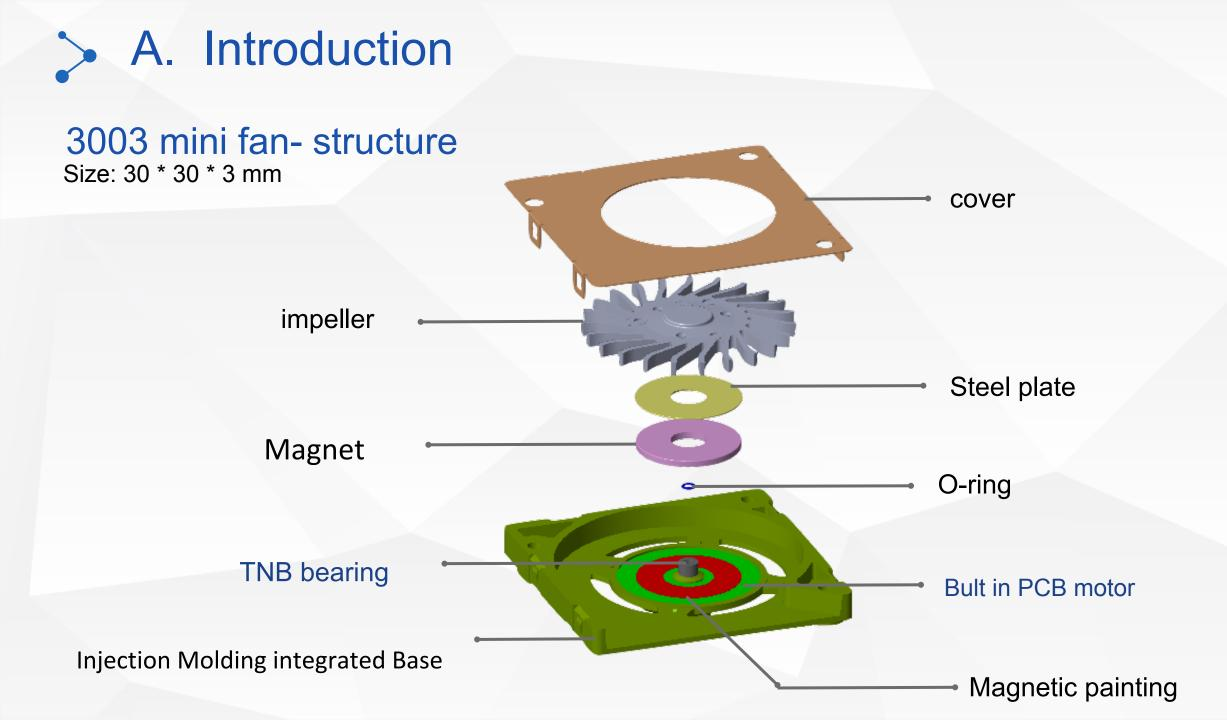
捷美美實業有限公司 Jet Motor Industrial corp.

Leading Technology
Light Revolution Fan





A. introduction



> A. Introduction

The Price of MINI fan--- 1. COST 2. LIFE

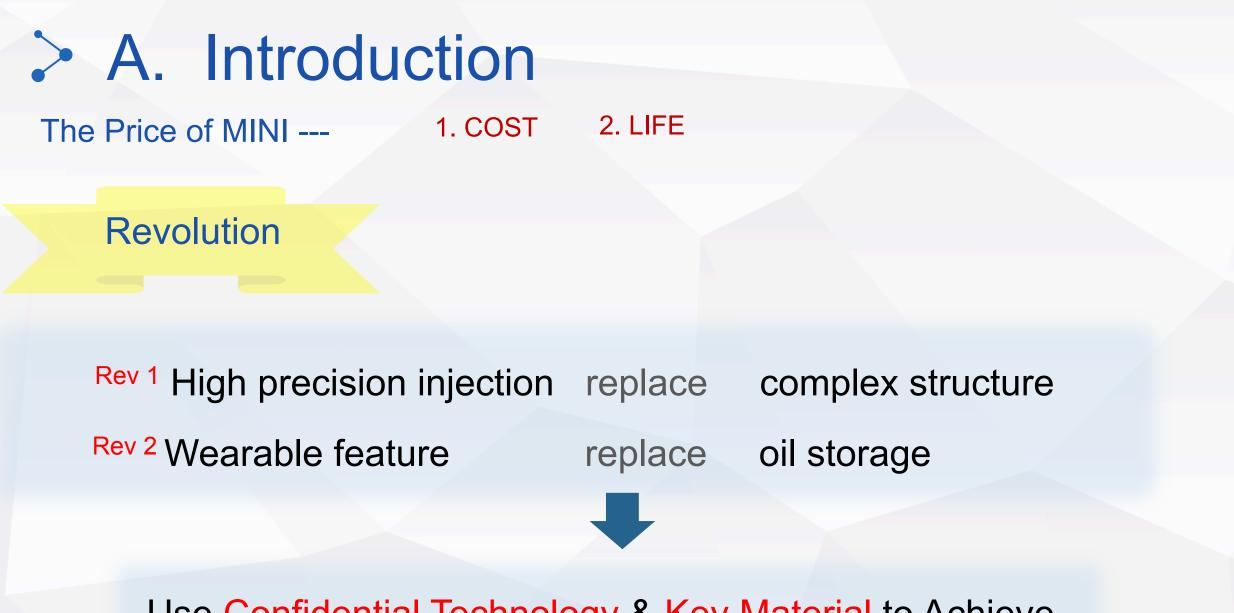




(too expensive)

Sleeve Bearing

The structure will be more complicated rev 1 And because of "MINI", sacrifice the volume of oil rev 2 Both create fatal defect : LIFE



Use Confidential Technology & Key Material to Achieve Far more longer life & lower cost

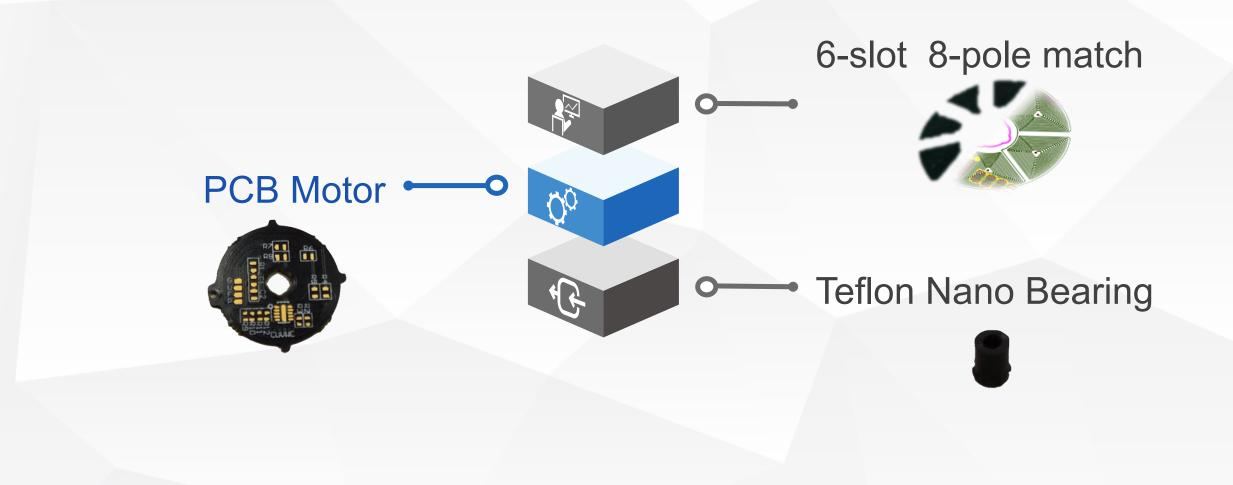


Wide application of MINI fan ----Make Heat Dissipation Extremely Unleash at "THE ERA OF PURSUEING LIGHT "



> A. Introduction

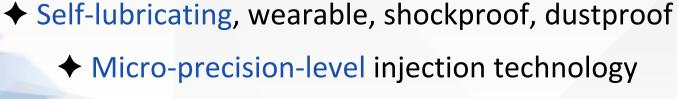
Product chief outline – 3 main technology



01. High Precision Teflon Nano Bearing

Using particular composite material







- ✦ Lower noise advance
 - The only one waterproof bearing
 - Simple structure, easy-to-make des

integrated bearing

Bearing comparison -

birth of teflon nano bearing



Ball bearing





FDB

Teflon Nano Bearing

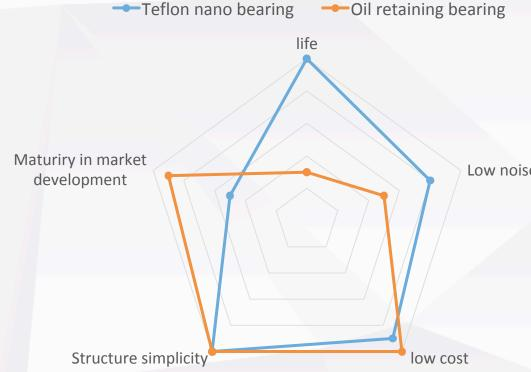
	High speed	Low noise	Low vibration	Shockproof	Long life	Waterproof	Dust-proof	Ртісе
FDB	0	0	0	0	Δ	×	×	×
Ball Bearing	0	\triangle	\triangle	×	0	Δ	×	×
Telflon Nano Bearing	0	0	0	0	0	0	0	Δ

Remark: \bigcirc ---Excellent \triangle ---Good \times ---Bad

> B. Key technology & advantage

TNB v.s Sleeve bearing

Better in noise, far better in life



Low cost is the largest advantage of sleeve bearing, when used in larger sized fan it can narrowly maintain 30,000 h service life at 25° C.

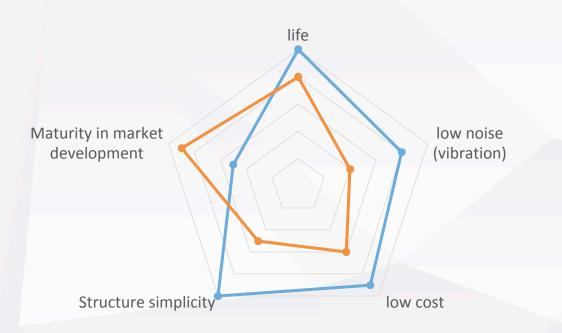
Low noise (vibration)

sleeve bearing is not suitable for environment where a thin
bearing is required to operate at high temperature and speed.
And oil leakage is always fatal weakness of oil retaining bearing.
Oil leakage during operation will quicken break down of fan, and general fan manufacturers mostly have no effective countermeasure, so they can only let the customer choose from price and quality, so sleeve bearing is the bearing with most restriction in fan bearing.

TNB v.s. Ball Bearing

Better in both life and noise

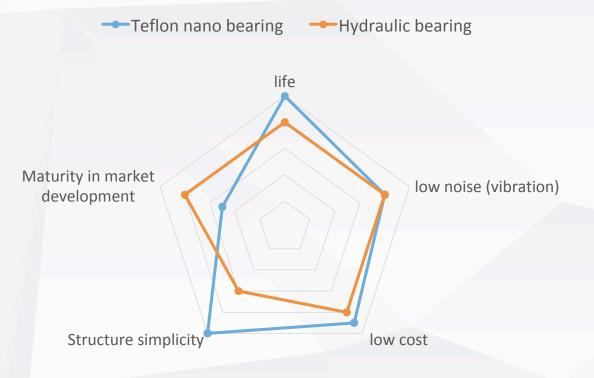
Teflon nano bearing
Ball bearing



The sound of friction between TNB bearing and shaft makes it have the advantage of low noise compared to other material. And ductile material matching hardened shaft of the fan has advantage of long life compared to other material.

B. Key technology & advantage TNB v.s. HDB Bearing

Better in noise, far better in life



TNB Bearing itself has self-lubrication performance, without need of oiling or oil slot, so it avoids oil leakage issue, and has waterproof performance.

Because the bearing and fan frame are ejected in one piece, the body does not fall off the fan when being impacted forcefully. (note: HDB Bearing is copper material, with oil slot inside, they have oil leakage, volatilization issue once in operation, so life is till a big test)

02. Built-in type PCB High Precision Coiling



Considerably improved traditional coiling defect rate
 Considerably improved shockproof ability

Built-in type coiling significantly improved the life & protection

"Area replace volume" to drive the fan --- light

✤ one line component assembly --- cost down

Market Competition Advantages ---Precision & Cost will be the winning point of Micro-era in the future

Improve the defect rate (25~40%) of traditional coiling, further, we can **Key tech. of high precision** cost down by mass production

Micro-fan with high Cost-Performance ratio

03. Optimize the efficiency --- 6-slot 8-pole simulated analysis

Optimize the startup torque & highest speed --- get 6-slot 8-pole

四極三槽						四相	極三線圈	国馬達
Wire width	0.06 mm	Wire width	0.06 mm		0.4		Ξ 2001	
Wire height	0.04 mm	Wire height	0.04 mm		0.3		Ž 150-	
Turns (UP)	22	Turns (UP)	22		0.1	c	n 1 00-	
Turns (DOWN)	22	Turns (DOWN)	22	10.4	0.1 - 0.10 10 0		b 50	
resistance(預 估)	12 ohms	resistance(預 估)	12 ohms		-0.10 10 -0.2 -0.3	B	Ū0 ↓	
線圈個數	3	線圈個數	3		-0.4		-	100° 200° 300° 40° 50° 60° 10° 80°
磁鐵個數	4	磁鐵個數	4					speed(RPM)
		 砂鋼片高度(0.1mm) 雙層銅線 砂鋼片高度(0.1mm) 空氣高度(0.3mm) 磁鐵厚度(1mm) 	Wire width Wire height Turns (UP) Turns (DOWN Wire length(resistance(預	〔 〔1200 mm	rorce(N)nduced oltage(m	$ \begin{array}{c} 60\\ 40\\ 20\\ 0\\ -20\\ -40\\ -60 \end{array} $ $ \begin{array}{c} x \\ y \\ z \\ 1.8\\ 1.6\\ 1.4\\ 1.2\\ 1\\ 0.8\\ 0.6\\ 0.4\\ 0.2 \end{array} $		0.5 0.4 0.2 0.1 0.2 0.1 0.1 0.2 0.1 0.1 0.2 0.1 0.1 0.2 0.1 0.1 0.2 0.1 0.2 0.1 0.2 0.1 0.2 0.1 0.0 0.2 0.1 0.0 0.2 0.1 0.0 0.2 0.1 0.0 0.0 0.0 0.0 0.0 0.0 0.0 0.0 0.0

-0.20

C. Spec & parameter



3003 產品規格:



Model NO.	RLFT 3003
Thickness / Dimension	30*30*3 mm
Rated Voltage (V)	3.3V
Rated Current (A)	0.20max
Speed (RPM)	4800-12000 rmp pwm
Air Flow (CFM)	1CFM
Pressure (mmAq)	13.50mmAq
Noise (dBA)	26dBa @1米

C. 規格與參數選用 2203 產品規格:



Model NO.	RLFT 2203	
Thickness / Dimension	22*22*3mm	
Rated Voltage (V)	3v	
Rated Current (A)	0.15	
Speed (RPM)	4200-18000 rmp pwm	
Air Flow (CFM)	89L/min	
Pressure (mmAq)	55.8pa	
Noise (dBA)	22dBa @1米	

Test Report ---

財園法人台湾電子檢驗中心 Rui 2002 RER & J 和 5 H 5 T 6 F R TEL 65 428008 FAX 65 4271427 Intel/week.etc.org.24

测试報告

- HE 44.58 1	ET94T-02-027-C00
1.18 Mil 10, -	E1941-02-027-000
麥 芘 者;	
殿商地址:	
檢試物品:	磁力氮壓軸承(MBB,Magnetic Barometric Bearing)
១ 就:	A128025EH
载 量:	20 件
收件日期:	2005 年 2 月 15 日
檢試日期:	2005 年 2 月 18 日~2005 年 9 月 26 日
實驗室環境:	温度 25±3℃, 相對温度 58±3%
檢試項目:	
	粘液散热風扇奔命評估

测试操件:依照委託者所提供之规格

ETC

抽流数据或直导命评估 本导命评估方案之试验数行步骤: 1.在生產線中抽取 20 件風扇作為得測樣品^{(1)至(10)},分別編列為 #1~#20: 2.對此 20 件展品進行初步之觀測,合外觀、梯數值/電壓值/電流值等 電気特技之檢查^{(1)至(10)}: 3.將展品傳量在 80°C的温優中^{(1)至(1)},利用直流電源供應置^{(1)至2,10}提 供得環運作所需之電源,修備地進行運轉: 4.在指定的時間路^(1)A)由指定的工程師進行儀品梯数值的量測與記錄: 5.抵達指定的外点試驗時關後,依照測試所得之数據進行處理與分析。

本壽命評估方案之數線處理與分析方式認明: 1.在各時間點^(1A)所得到的 20 件樣品的轉數值,分別取得某算術平均值; 2.植由此數據之分布^(m-ma)請形可瞭解散熱風扇在此環境下的衰退趨勢; 3.短此分布^(m-ma)請形可約略的判定其這合以端值方程^(1B)或指数方程 ^(1C) 描述此一趨勢;

4.利用最小牛方配造法(LMS, Least Square Method), 分別為總位方程是 指數方程內此但數據之分布情形進行提合(Fitting), 藉此取得各別參 款的估计值及預估值與真實數據简的相關係款(Correlation Coefficient):

13-2

测 試 報 告 工服编说ET947-02-027-030

5. 藉此線值方程及指数方程單二級模型,可分別預估出此級表示風扇平 均轉数的数據,當其衰退至7成處的可能時間點。

12 :

ETC

A.待測係品之數據額取及量測時間,分別在試驗進行前量測個別係 品之轉數值作為初始值,簡後在試驗進行至第74、98、122、146、 170、312、408、576、744、936、1248、1440、1608、1776、1944、 2088、2424、2592、2832、2952、3288、3456、3816、3936、4296、 4512小時處量測各係品之轉數值((14,-15))。

B.線性方程式: y=a-x+b,季数说明: x 表時間, y 表轉数比, a 與 b 為待定係数。

C.指数方程式: y=d-e", 參数說明: x 表時間, y 表轉數比, c 與 d 為待定係数。

测试纸 医设備:

老 楠	껲 號
温積	TABAI PS-222
电源供應器	PHIHONG PP-10-40
直流风扇测试设備	SP-DCF358FT2 (TEK-CHAIN)

ETC



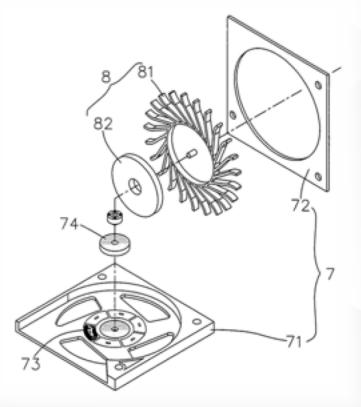
註:利用模型一度模型二進行預估所得之數據的分布圖,如圖四及關互所示,

D. Patent & device

> D. Patent & device

Patent :

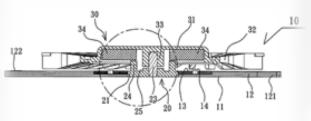
公告號	M527496 審查公開資訊
專利名稱	薄型風扇之磁吸定位結構
公告日	2016/08/21
證書號	M527496
申請日	2016/05/13
申請號	105206999 Espacenet
國際分類號 IPC	F04D-029/60(2006.01)
公報卷期	43-24
發明人	林君儒
申請人	捷美美實業有限公司 新北市中和區景安路42號6樓 TW
代理人	許麗紅
	本創作與薄型風扇有關,尤指一種薄型風扇之定位結構。 按,隨著新科技及新材料的研究,電子產品朝小型化的方



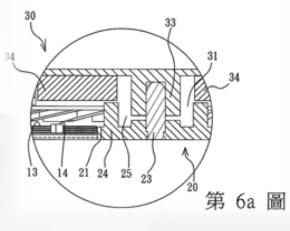
> D. Patent & device

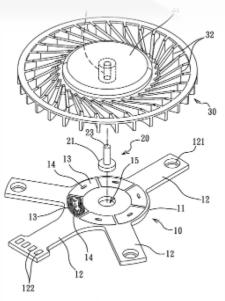
Patent :

公告號	M484019 審查公開資訊
事利名稱	薄型風扇之軸心座改良結構
公告日	2014/08/11
登書號	M484019
申請日	2014/03/25
申請號	103205060 Espacenet
國際分類號 PC	F04D-029/04(2006.01)
公報卷期	41-23
發明人	林君儒
申請人	捷美美實業有限公司 新北市中和區景安路42號6樓 TW
新型技術報告完成時間	2016/01/27
	本創作關於一種薄型風扇之軸心座改良結構,該薄型風扇包括
	槽,於該容置槽周邊之印刷電路板係設有複數組佈線線圈繞組

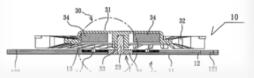








第3圖



> D. Patent & device

device :





Magnetizer



Balancing machine

Constant temperature and humidity

E. Prospective Future



THANKS